# EVERLIGHT ELECTRONICS CO.,LTD.

## **Technical Data Sheet**

# **Chip LED with Right Angle Lens**

## 27-21/R6C-AP1Q2B/3C

#### **Features**

- Package in 8mm tape on 7" diameter reel.
- Compatible with automatic placement equipment.
- Compatible with infrared and vapor phase reflow solder process.
- Mono-color type.
- Pb-free.
- The product itself will remain within RoHS compliant version

#### **Descriptions**

- The 27-21 SMD LED is much smaller than lead frame type components, thus enable smaller board size, higher packing density, reduced storage space and finally smaller equipment to be obtained.
- Besides, lightweight makes them ideal for miniature applications. etc.

## **Applications**

- Backlighting in dashboard and switch.
- Telecommunication: indicator and backlighting in telephone and fax.
- Flat backlight for LCD, switch and symbol.
- General use.

#### **Device Selection Guide**

Part No.	Chip Material	Emitted Color	Resin Color	
27-21/R6C-AP1Q2B/3C	AlGaInP	Brilliant Red	Water Clear	



Everlight Electronics Co., Ltd.

Device No:SZDSE-271-R10

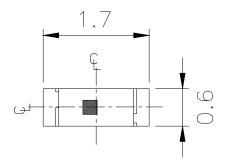
**Revision**: 1

LifecyclePhase:正式發行

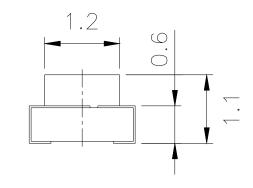
http://www.everlight.com Prepared date:24-Mar-08 Rev 1 Page: 1 of 10

Prepared by: Xiaoxiaoli Release Date:2008-09-20 00:16:12.0

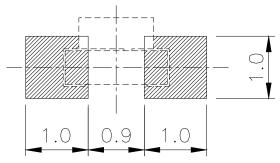
## **Package Outline Dimensions**

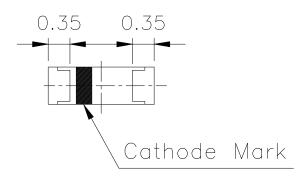












**Note:** The tolerances unless mentioned is  $\pm 0.1$ mm, Unit = mm



## **Absolute Maximum Ratings (Ta=25)**

Parameter	Symbol	Rating	Unit
Reverse Voltage	$V_R$	5	V
Forward Current	$I_{\mathrm{F}}$	25	mA
Peak Forward Current (Duty 1/10 @1KHz)	$I_{\mathrm{FP}}$	60	mA
Power Dissipation	Pd	60	mW
Electrostatic Discharge(HBM)	ESD	2000	V
Operating Temperature	Topr	-40 ~ +85	
Storage Temperature	Tstg	-40 ~ +90	
Soldering Temperature	Tsol	Reflow Soldering: 260 Hand Soldering: 350	

## **Electro-Optical Characteristics (Ta=25)**

		,				
Parameter	Symbol	Min.	Тур.	Max.	Unit	Condition
Luminous Intensity	Iv	45.0	A	112	mcd	
Viewing Angle	2 1/2	14	130		deg	
Peak Wavelength	р	/F	632		nm	1 20 4
Dominant Wavelength	d	617.5		633.5	nm	I <sub>F</sub> =20mA
Spectrum Radiation Bandwidth			20		nm	
Forward Voltage	$V_{\mathrm{F}}$	1.75		2.35	V	
Reverse Current	$I_R$			10	μA	$V_R=5V$

#### **Notes:**

- 1.Tolerance of Luminous Intensity ±11%
- 2.Tolerance of Dominant Wavelength ±1nm
- 3. Tolerance of Forward Voltage ±0.1V

Everlight Electronics Co., Ltd.

http://www.everlight.com Prepared date:24-Mar-08 Rev 1 Page: 3 of 10

Device No:SZDSE-271-R10

Prepared by: Xiaoxiaoli

Revision: 1

Release Date:2008-09-20 00:16:12.0

**Expired Period: Forever** 

LifecyclePhase:正式發行

Bin Range Of Dom. Wavelength

			1		1
Group	Bin	Min	Max	Unit	Condition
A	E4	617.5	621.5	nm	I <sub>F</sub> =20mA
	E5	621.5	625.5		
	Е6	625.5	629.5		
	E7	629.5	633.5		

**Bin Range Of Luminous Intensity** 

=						
Bin	Min	Max	Unit	Condition		
P1	45.0	57.0	med			
P2	57.0	72.0		I <sub>F</sub> =20mA		
Q1	72.0	90.0				
Q2	90.0	112				

**Bin Range Of Forward Voltage** 

Group	Bin	Min	Max	Unit	Condition	
В	0	1.75	1.95	1		
	1	1.95	2.15	V	$I_F=20mA$	
	2	2.15	2.35			

#### **Notes:**

1. Tolerance of Luminous Intensity ±11%

2.Tolerance of Dominant Wavelength ±1nm

3. Tolerance of Forward Voltage ±0.1V

Everlight Electronics Co., Ltd.

Device No:SZDSE-271-R10

Revision: 1

LifecyclePhase:正式發行

Prepared date:24-Mar-08

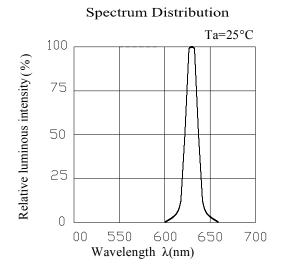
http://www.everlight.com

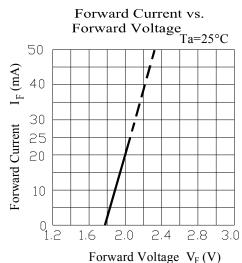
Rev 1 Page: 4 of 10

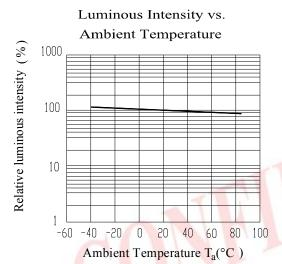
Prepared by: Xiaoxiaoli Release Date:2008-09-20 00:16:12.0

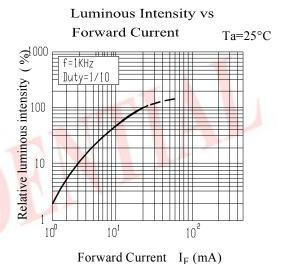


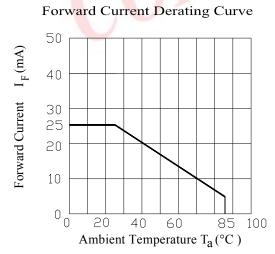
## **Typical Electro-Optical Characteristics Curves**

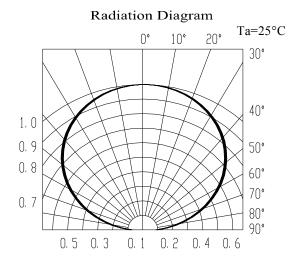












Everlight Electronics Co., Ltd. Device No:SZDSE-271-R10

http://www.everlight.com Prepared date:24-Mar-08

Page: 5 of 10 Rev 1

Prepared by: Xiaoxiaoli Release Date:2008-09-20 00:16:12.0

**Expired Period: Forever** 

: 1 LifecyclePhase:正式發行

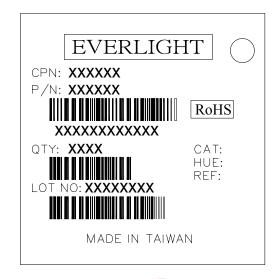
**Revision** 

#### Label explanation

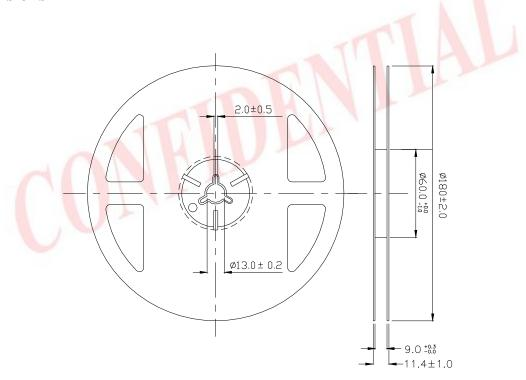
**CAT: Luminous Intensity Rank** 

**HUE: Dom. Wavelength Rank** 

**REF: Forward Voltage Rank** 



#### **Reel Dimensions**



**Note:** The tolerances unless mentioned is  $\pm 0.1$ mm, Unit = mm

Everlight Electronics Co., Ltd.

Device No:SZDSE-271-R10

Revision: 1

cevision : 1

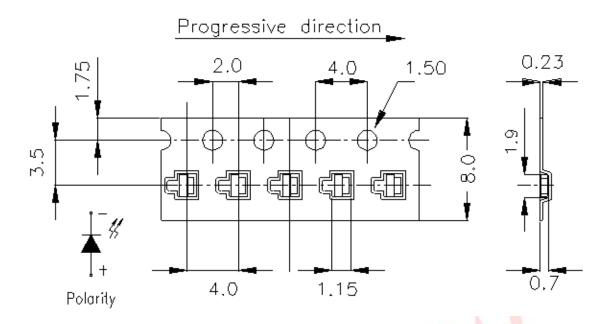
LifecyclePhase:正式發行

http://www.everlight.com Prepared date:24-Mar-08 Rev 1 Page: 6 of 10

Prepared by: Xiaoxiaoli Release Date:2008-09-20 00:16:12.0

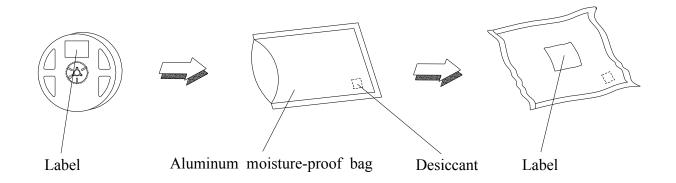


#### Carrier Tape Dimensions: Loaded quantity 3000 PCS per reel



**Note:** The tolerances unless mentioned is  $\pm 0.1$ mm, Unit = mm

## **Moisture Resistant Packaging**



Everlight Electronics Co., Ltd.

Device No:SZDSE-271-R10

Revision: 1

LifecyclePhase:正式發行

http://www.everlight.com Prepared date:24-Mar-08 Rev 1 Page: 7 of 10

Prepared by: Xiaoxiaoli Release Date:2008-09-20 00:16:12.0



#### **Reliability Test Items And Conditions**

The reliability of products shall be satisfied with items listed below.

Confidence level: 90%

LTPD: 10%

No.	Items	Test Condition	Test Hours/Cycles	Sample Size	Ac/Re
1	Reflow Soldering	Temp.: 260 ±5 Min. 5sec.	6 Min.	22 PCS.	0/1
2	Temperature Cycle	H:+100 15min 5 min L:-40 15min	300 Cycles	22 PCS.	0/1
3	Thermal Shock	H: +100 5min 10 sec L: -10 5min	300 Cycles	22 PCS.	0/1
4	High Temperature Storage	Temp.: 100	1000 Hrs.	22 PCS.	0/1
5	Low Temperature Storage	Temp. : -40	1000 Hrs.	22 PCS.	0/1
6	DC Operating Life	$I_F = 20 \text{ mA}$	1000 Hrs.	22 PCS.	0/1
7	High Temperature / High Humidity	85 / 85% RH	1000 Hrs.	22 PCS.	0/1

Everlight Electronics Co., Ltd. Device No:SZDSE-271-R10

Prepared date:24-Mar-08

http://www.everlight.com

Prepared by: Xiaoxiaoli Release Date:2008-09-20 00:16:12.0

Page: 8 of 10

**Expired Period: Forever** 

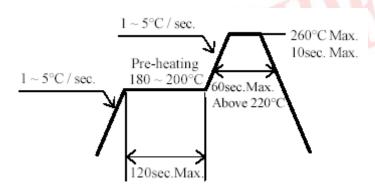
Rev 1

#### **Precautions For Use**

1. Over-current-proof

Customer must apply resistors for protection, otherwise slight voltage shift will cause big current change (Burn out will happen).

- 2. Storage
- 2.1 Do not open moisture proof bag before the products are ready to use.
- 2.2 Before opening the package, the LEDs should be kept at 30 or less and 90%RH or less.
- 2.3 After opening the package: The LED's floor life is 1 year under 30 or less and 60% RH or less. If unused LEDs remain, it should be stored in moisture proof packages.
- 2.4 If the moisture absorbent material (silica gel) has faded away or the LEDs have exceeded the storage time, baking treatment should be performed using the following conditions.Baking treatment: 60±5 for 24 hours.
- 3. Soldering Condition
- 3.1 Pb-free solder temperature profile



- 3.2 Reflow soldering should not be done more than two times.
- 3.3 When soldering, do not put stress on the LEDs during heating.
- 3.4 After soldering, do not warp the circuit board.

#### 4. Soldering Iron

Each terminal is to go to the tip of soldering iron temperature less than 350 for 3 seconds within once in less than the soldering iron capacity 25W. Leave two seconds and more intervals, and do soldering of each terminal. Be careful because the damage of the product is often started at the time of the hand solder.

Everlight Electronics Co., Ltd.

http://www.everlight.com Prepared date:24-Mar-08

Prepared by: Xiaoxiaoli

Device No:SZDSE-271-R10
Revision : 1

Release Date:2008-09-20 00:16:12.0

Page: 9 of 10

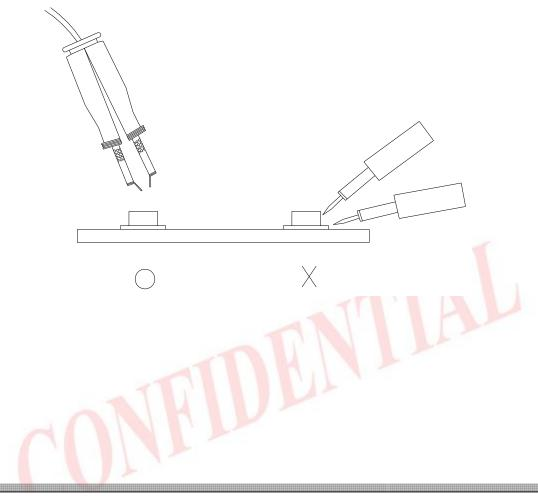
**Expired Period: Forever** 

Rev 1



#### 5.Repairing

Repair should not be done after the LEDs have been soldered. When repairing is unavoidable, a double-head soldering iron should be used (as below figure). It should be confirmed beforehand whether the characteristics of the LEDs will or will not be damaged by repairing.



EVERLIGHT ELECTRONICS CO., LTD.

Office: No 25, Lane 76, Sec 3, Chung Yang Rd, Tucheng, Taipei 236, Taiwan, R.O.C Tel: 886-2-2267-2000, 2267-9936

Fax: 886-2267-6244, 2267-6189, 2267-6306

http://www.everlight.com

Everlight Electronics Co., Ltd.

Device No:SZDSE-271-R10

Revision: 1

LifecyclePhase:正式發行

Prepared date:24-Mar-08

http://www.everlight.com

Rev 1 Page: 10 of 10 Prepared by: Xiaoxiaoli

Release Date: 2008-09-20 00:16:12.0